OVERVIEW: RB09 CHAINWINDER

Step into the future with Rollease Acmeda's flagship RB09 chain control system. Utilizing the very latest in technology, the RB09 brings over twenty years of experience into one cutting edge design. The RB09 sets the benchmark for performance, function, aesthetics, with faster assembly time, easy installation, best in class operation and a slender, high gloss finish. With a wide range of options an add-on features, the RB09 is one of the most comprehensive manual roller systems on the market.

AESTHETIC FEATURES

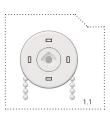
- High polished finish
- Reduced light gaps

ASSEMBLY / INSTALLATION BENEFITS

- New two piece snap-lock winder assembly
- Reduce chain assembly time by up to 75%
- 10mm plastic idler pin, extendable in 1mm increments
- Comfort grip release wheel
- Advanced snap lock booster fitment
- Self-locking installation feature (see figure 1.1)

FUNCTIONAL BENEFITS

- · Smoother operation
- Increased load capacity
- · Patent protected





ADD ON SYSTEMS





USA | AUSTRALIA | EUROPE

SYSTEM INDEX

- 1. RB09 Chanwinder RB09-0145-xxx002
- 2. RB09 Easy Lock Extended Idler S45 RB09-0245-xxx001
- 3. LX1 Easy-Lock Installation Bracket 40&55p RB09-0352-xxx040 RB09-0352-xxx055
- 4. LX/VX Bracket Cover Cap 40&55p RB08-4151-xxx040 RB08-4151-xxx055
- 5. Aluminum Tube S45 (Light/Standard/HDI) RB93-044#-000580

COLOR RANGE







pure white 069

/

050

SYSTEM OPTIONS

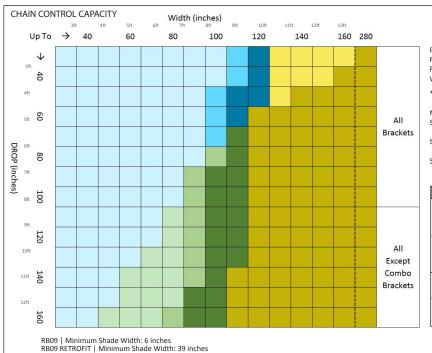
COMBO BRACKET







SPECIFICATIONS: RB09 CHAINWINDER



Parameters

Fabric Density: 420gsm-12.4 oz/yd² Fabric Thickness: 0.6mm-0.024 inches Weight Bar: External Hem Bar (approx. .20 lbs/ft)

*Refer to S45 EASY-LINK QRG for further details

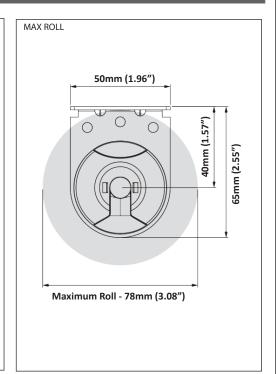
Maximum Hold Weights:

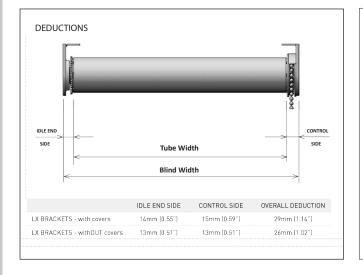
S45 Light Tube: 10 pounds (RB09), 30 pounds (RB09 + Booster)

S45 STD Tube: 10 pounds (RB09), 28 pounds (RB09 + Booster)

S45 HD Tube: 9.2 pounds (RB09), 26 pounds (RB09 + Booster)

CONTROL	TUBE
RB09 / RB09 + RETROFIT	S45 HD / STD / LT
	S45 HD / STD
	S45HD
RB09 + RETROFIT	S45 HD / STD / LT
	S45 HD / STD
	S45HD
RB09 / RB09 + RETROFIT	S45 HD / STD / LT
EASY-LINK REQ.	
RB09 + RETROFIT EASY-	S45 HD / STD / LT
LINK REQ.	





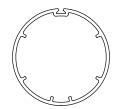
ALUMINUM TUBES



S45 LIGHT T-Spline Tube

CODE: RB93-0443-000580 RB93-6443-000580 (with D/S tape)

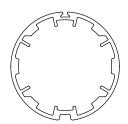
O.D: 43mm (1.69") Length: 5.8metres (19.03')



S45 STANDARD T-Spline Tube

CODE: RB93-0444-000580 RB93-6444-000580 (with D/S tape)

O.D: 44mm (1.73") Length: 5.8metres (19.03')



S45 HEAVY DUTY T-Spline Tube

CODE: RB93-0449-000580

RB93-6449-000580 (with D/S tape)

O.D: 49mm (1.93") Length: 5.8metres (19.03')

