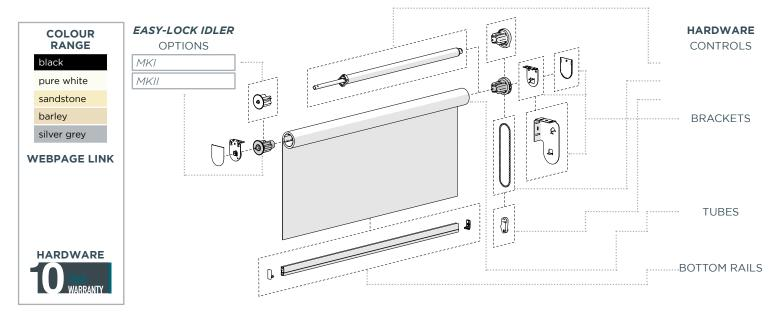
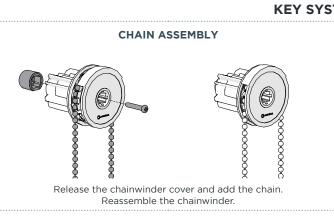
RB07/08 CHAIN WINDER

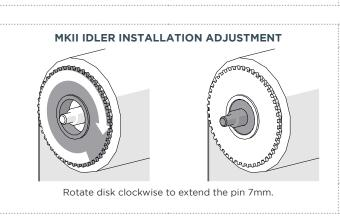
FEATURES & BENEFITS

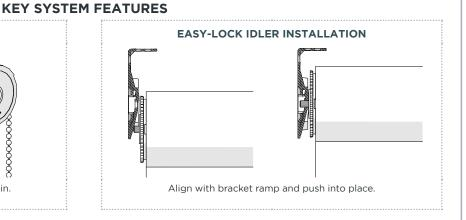
- Easy-Lock Idler with industry leading simplified 2 step installation.
- 7mm MKII idler extension to correct mis-measured shades on site.
- · The discreet release wheel on the Easy-Lock Idler allows for a simplified shade removal.
- Retro-fit an Easy Lift Chain Booster on-site to achieve a lighter lifting solution.
- Compatible with system upgrade solutions to further enhance functionality & aesthetics.
- Optional RB07 chain winder, for integrated chain diverter for smooth operation.
- Premium component design to ensure a smooth, quiet and easy shade lift solution.
- Heavy Duty bracket adaptor available for commercial use.

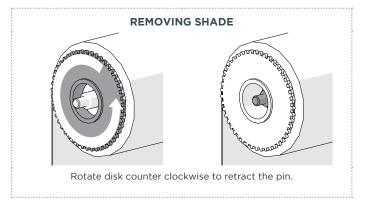












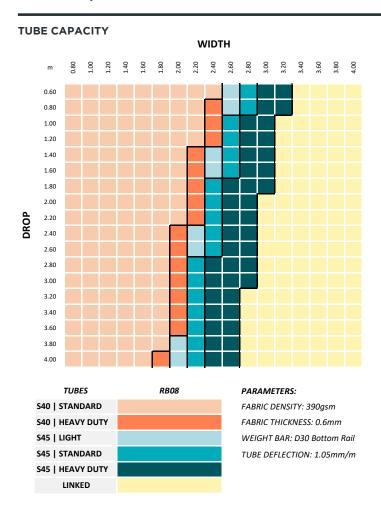
CF90

SYSTEM UPGRADES

WIRE GUIDE EASY-LINK MOUNTING RAIL FRS VALANCE P95 PELMET



RB07/08 SPECIFICATIONS



CONTROL CAPACITY WIDTH 2.00 2.40 2.60 1.00 1.20 1.40 1.80 2.00 2.20 2.40 2.80 3.00 3.20 3.40 3.80 4.00 BOOSTER TYPE OPTIONAL FABRIC DENSITY: 390gsm RECOMMENDED STD/HD FABRIC THICKNESS: 0.6mm

HOLDING	TUBE				
CAPACITY	S40 STD	S40 HD	S45 LT	S45 STD	S45 HD
RB07/08	5.2kg	5.1kg	4.7kg	4.6kg	4.2kg
STD BOOSTER	10.0kg	9.8kg	9.1kg	8.9kg	8.0kg
HD BOOSTER	14.8kg	14.4kg	13.3kg	13.1kg	11.8kg

WEIGHT BAR: D30 Bottom Rail

TUBE DEDUCTIONS

STD/HD

MINIMUM SHADE

REQUIRED

Operating shades at maximum holding capacity will not produce comfortable pull forces.

TECHNICAL DATA

SINGLE	9	MAX ROLL			
BRACKETS	PITCH	WIDTH	HEIGHT	MAX ROLL	
AX	40mm	40mm	60mm	75mm	
	55mm	40mm	75mm	105mm	
VX	40mm	50mm	65mm	75mm	
LX	55mm	50mm	80mm	105mm	
	T .	WIDTH	±	10311111	

CONTROL	MINIMUM SHADE	TUBE DEDUCTIONS			
OPTIONS	WIDTH (no covers)	NO BRACKET COVERS	WITH BRACKET COVERS		
RB07/08	140mm				
+ STD BOOSTER	798mm	28mm	31mm		
+ HD BOOSTER	923mm				
Minimum Shade W	/idth based on 5mm g	gap between hardw	are in tube.		
	SHADE	WIDTH			
TUBE WIDTH					
14mm	IDLER_	CONTROL	14mm		

DOUBLE BRACKETS	MAX ROLL	SLIM PROFILE TOP-FRONT Fabric Roll Options Requires RB07 at top.	SLIM PROFILE TOP-BACK Fabric Roll Options Requires RB07 at top.	SQUARE-X Fabric Roll Options	SLIMLINE-X Fabric Roll Options
SLIM PROFILE/SQUARE-X	70mm				
SLIMLINE-X	65mm				