BK04 | ROLLERS

OVERVIEW: RB10 LARGE CHAIN CONTROL S60

The RB10 Large Chain Control system is a quality solution for large roller blind applications that require the very best performance. The system features a robust design utilising bearings on both the chain control and idle end. The system gives you flexibility to use either a light, standard or heavy duty precision spring assist booster with a standard or heavy duty 60mm tube, ensuring an optimal lifting and operation user experience is maintained regardless of the final blind size. The RB10 has the ability to lift shades up to 25kgs and 30sqm, whilst maintaining an operating pull force under 3kgs.

AESTHETIC FEATURES

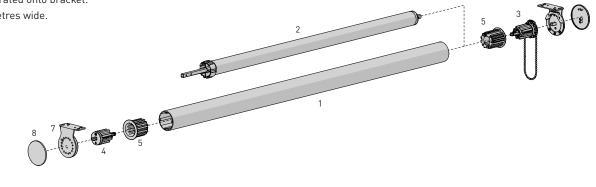
- Colour coded accessories including bracket covers.
- 15mm minimal light gaps (each end)

ASSEMBLY / INSTALLATION BENEFITS

- Shade security ensured with Snap Lock spring loaded idle end.
- Seamless conversion from motorisation and manual control.
- Easy to use, safe installation.
- Secure shade bracket locking system.

FUNCTIONAL BENEFITS

- Compatible with Uni-Link & Multi-Link Systems for curved and wider applications.
- Bearings in both chain control and idler end for a smooth operation.
- High precision spring assist booster technology.
- Chain securing quard incorporated onto bracket.
- Shades from 2 metres to 8 metres wide.
- Up to 25Kg capacity.
- 1:1 Rotation Ratio.



SYSTEM INDEX

- 1 Aluminium Tube S60 Std, HD RB91-02#0-000580
- 2 Retro-Fit Booster Light, Std, HD

RB10-6040-0500##

3 RB10 Winder Body - Universal

RB10-6100-xxx001

4 RB10 Idler Head - Universal

RB10-6200-xxx001

5 RB10 Tube Adapter

RB10-6000-xxx0#0

6 RB10 Winder Bracket Kit - Universal

RB10-6300-xxx001

7 RB10 Idler Bracket Kit - Universal

RB10-6500-xxx001

8 Bracket Cover

RB10-0101-xxx060

xxx= colour

= size

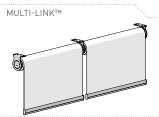
COLOUR RANGE

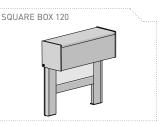


pure white

ADD ON SYSTEMS



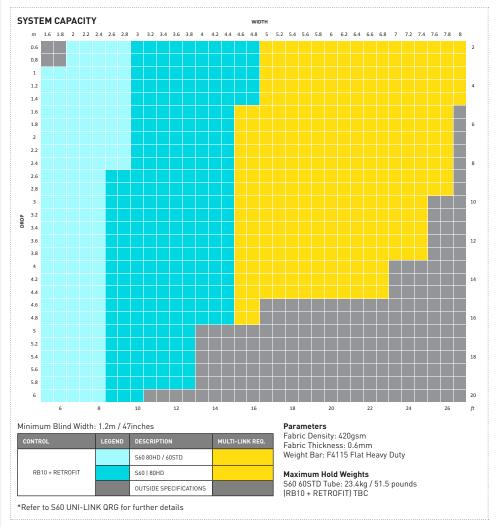


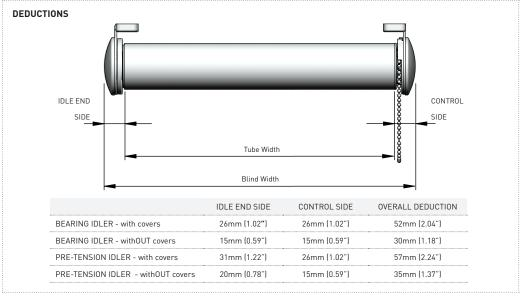


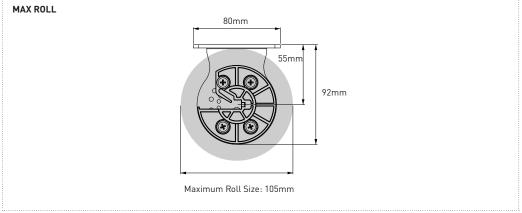


BK04 | ROLLERS

SPECIFICATIONS: RB10 LARGE CHAIN CONTROL S60





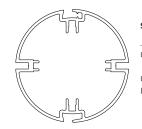




S60 | 60 STANDARD Tube

CODE: RB91-0260-000580

60mm Length: 5.8metres



S60 | 80 HEAVY DUTY Tube

CODE: RB91-0280-000480 - 4.8m RB91-0280-000580 - 5.8m

0.D:

Length: 4.8 & 5.8metres



